
Area of influence: Australia

Blade

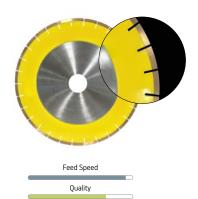
Recommended tools

Italdiamant EVOGRES Available in 300-350-400

Quality



Konig DIAREX UCS Available in 350-400-450



What are the recommended parameters?

Thickness of the slab	8 mm	12 mm	20 mm	Diámetro del disco (mm)	300	350	400	450
Feed speed (m/min)	1	0,9	0,8	Velocidad de giro (rpm)	2200 - 2500	1900 - 2200	1700 - 1900	1500 - 1700
Speed at the exit (m/min)	0,5	0,4	0,3					
Plunge speed (m/min)	0,2	0,2	0,2					
Speed cutting 45° (m/min)	0,5	0,5	0,4					

Requirements of my machine



Cooling water flow focused on the cutting area



Sharpen frequently the diamond



Use large flange



Well-leveled bed support



Support of larger dimension of the slab



Blade depth 3 to 5 mm on the cutting bed

Where can I get these tools?

Italdiamant

- A) In the Cosentino Center of each country
- B) By the authorized dealer in your area

Konig

- A) In the Cosentino Center of each countrys
- B) By the authorized dealer in your area
- C) Sales contact: info@koni-bg.com



Quality

High

Medium

Maximum feed speed





1 m/s



Recommended tools

ADW Dektool

Available in ø10, 15, 20, 25, 35, 40, 45 y 50 mm



Italdiamant EVOGRES

Available in ø10, 12, 16, 20, 25, 38, 40, 50, 60, 65, 70, 80, y 100 mm



ADI

Available in ø10, 15, 20, 25, 35, 40, 45 y 50 mm



Quality

What are the recommended parameters?

Rotation speed (rpm)

4000

Requirements of my machine





Well-leveled bed support



Support of larger dimension of the slab



Water flow focused on the cutting area

Where can I get these tools?

ADW

A) In the Cosentino Center of each country

B) By the authorized dealer in your area

Italdiamant

A) In each Cosentino Center

B) By the authorized dealer in your area

https://www.cdkstone.com.au/

ADI

A) By the authorized dealer in your area



Quality





Medium



Speed

● 20 mm/min ● 10 mm/min ● 5 mm/min





Finger bit

Recommended tools









What are the recommended parameters?

Thickness of the slab	8 mm	12 mm	20 mm	Thickness of the slab	8mm	12mm	20mm	_
Feed speed (mm/min)	200	190	180	Rotation speed (rpm)	4500	4500	4500	
Speed at the exit (mm/min)	70	70	70	Milling tool (rpm)	6000 - 7500	6000 - 7500	6000 - 7500	

Requirements of my machine



Cooling water flow focused on the cutting area



Sharpen the tool before each real job



Well-leveled bed support




Support of larger dimension of the slab

Where can I get these tools?

ItaldiamantTecnodiamantADIA) In the Cosentino Center of each countryA) In the Cosentino Center of each countryA) En el distribuidor CDKB) By the authorized dealer in your areaB) By the authorized dealer in your areahttps://www.cdkstone.com.au/





Manual Cutter Blade

Recommended tools

ADW Epic

Available in 115,125 y 180 mm

EPIC CARD STATE OF THE PICK ST

Feed Speed
Quality

Diares Ultra Thin Turbo Blade

Available in 100-230 mm



Feed Speed
Quality

Diamut Turbo

Available in 125 y 230 mm



Feed Speed
Quality

What are the recommended parameters?

Diameter of the blade (inch)	4,5	5	7
Rotation speed* (rpm)	11000	10000	8000

^{**} The feed speed should be adjusted according to the type of machine and the thickness of the material. Larger thickness will require reduce the feed speed.

Requirements of my machine



Cooling water flow focused on the cutting area



Sharpen the diamond before each real job



Well-leveled bed support



Blade depth 3 to 5 mm on the cutting bed



Support of larger dimension of the slab

Where can I get these tools?

ADW

A) In the Cosentino Center of each country

B) By the authorized dealer in your area

Diarex

A) By the authorized dealer in your area https://www.cdkstone.com.au/

Diamut

A) By the authorized dealer in your area

B) https://www.diamut.com/en/products

Poor

Low



Quality High Medium

Feed Speed Fast Medium

Area of influence: Australia

Adhesive

Recommended tools









What are the recommended parameters?

Drying time (minimum) **

30-150

Initial waste (inch)

2-4

Requirements of my machine



Apply with a gun and disposable mouthpiece



The pieces must be previously clean and dry



Slots in the edges to improve adhesion

Where can I get these tools?

Tenax

- A) In the Cosentino Center of each country
- B) By the authorized dealer in your area

Integra adhesives

- A) By the authorized dealer in your area
- B) Sales contact:

contact@integra-adhesives.com

Akemi

A) By the authorized dealer in your area



Quality
Drying Time





um

Poor
70 min